



Winchester Municipal Airport

Aviation Moves Tennessee

Tennessee's aviation system is made up of 78 public-use airports, which serve aviation needs from commercial passenger jet operations to single-engine recreational flights. To understand how Tennessee's airports support the state's economy, the Tennessee Department of Transportation (TDOT) Aeronautics Division undertook the Aviation Economic Impact Study. This study determined that Tennessee's aviation system generated **220,936 jobs** and contributed **\$40 billion** in 2019 to the state's economy, accounting for **11%** of Tennessee's 2019 gross domestic product (GDP).

About Winchester Municipal Airport

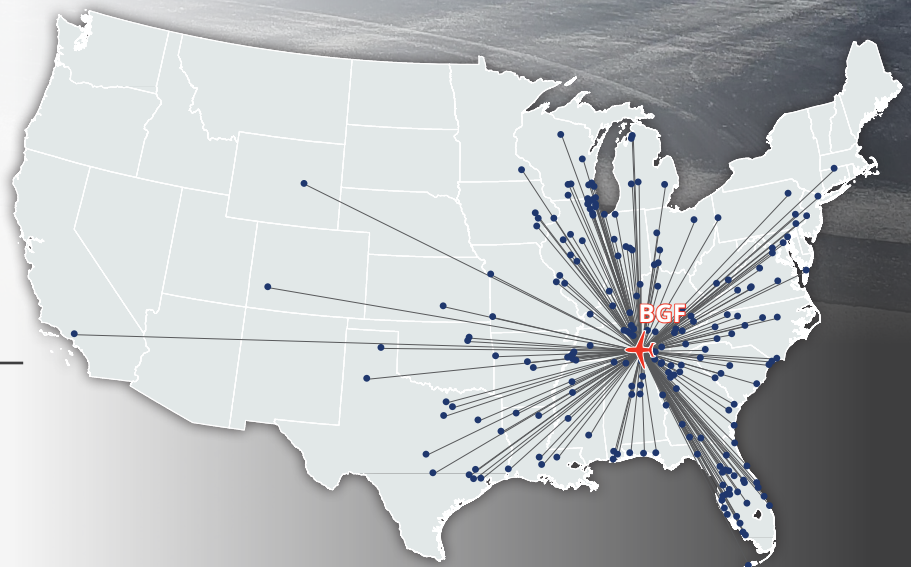
Winchester Municipal Airport (BGF) has been a vital part of the growth in Winchester and its surrounding communities. The airport supports business growth in the area with its 5,002-foot runway, which supports industries like freight transportation and personnel travel. The airport also supports recreation in the area, including providing access to the nearby Tims Ford State Park. Flight training at the airport is supported by Elevation, Inc, which provides training from small general aviation aircraft up to large turboprop aircraft. Another one of the airport's onsite tenants, LifeForce, provides medical shipment, patient transfer, and emergency medical evacuation, serving a crucial role in medical services for the area. Winchester Municipal Airport regularly hosts community events, like the EAA Chapter Fly-in Breakfast which brings in an average of 100 aircraft annually, and supports operations for local events, such as Bonaroo.

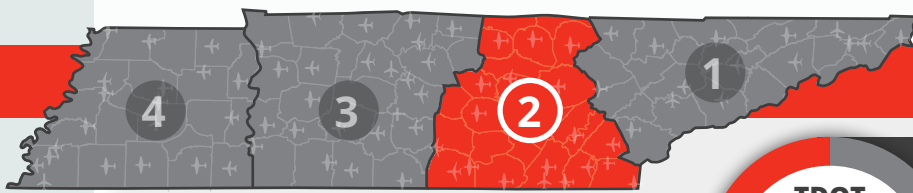
In order to understand the geographic reach of Winchester Municipal Airport, the map below shows a selection of flights that operated both into and out of the airport.

Airport Economic Impacts



Winchester Municipal Airport Route Map






Region 2 Profile

Region 2 is located in east central Tennessee and covers some of the most rapidly-growing urban areas in Tennessee. Cleveland, supported by Tennessee's newest airport, Cleveland Regional Jetport (RZR), is one of Tennessee's major manufacturing hubs. **Thirteen**

Fortune-500 manufacturing companies have a presence in Cleveland, driving economic activity for the region. To the west, Tullahoma, supported by Tullahoma Regional Airport (THA), is quickly becoming a tourism hotspot. Tullahoma Regional Airport (THA) is the closest airport to the annual Bonnaroo festival, and the airport's **jet traffic increases by 80%** during this event as **tens of thousands of visitors** attend the event. Growth in the Region is supported by its **18 general aviation** airports and its single commercial service airport, Lovell Field (CHA), in Chattanooga. Lovell Field (CHA) saw a **10 percent increase in enplanements** between 2018 and 2019. In addition to welcoming **over 345,000 visitors** in 2019, Region 2's airports generated **18,087 jobs** and contributed **\$4 billion** in 2019 to the state's economy.



ON-AIRPORT	\$703 MILLION
VISITOR SPENDING	\$296 MILLION
FREIGHT/CARGO	\$2.6 BILLION



TOTAL ECONOMIC
IMPACT

\$40 BILLION

AVIATION CONTRIBUTES

11% OF TENNESSEE'S
GROSS DOMESTIC
PRODUCT (GDP)

What is Economic Impact?

The economic impacts of each airport, TDOT Region, and the state are defined by the total jobs, payroll, value added, and business revenue generated by aviation in the state.

JOB  **220,936 employed**

Number of employed people, including full-time and part-time

PAYROLL  **\$13 billion**

Total employment compensation, including wages and other benefits (e.g., healthcare insurance payments, retirement contributions, etc.); also known as "labor income"

VALUE ADDED  **\$21 billion**

The economic productivity of each aviation-related business establishment, calculated as business revenue earned minus the cost of purchasing goods and services from other businesses; also reflects a company's or industry's contribution to Tennessee's GDP

BUSINESS REVENUE  **\$40 billion**

The incorporation of expenditures needed to administer airports, sales of goods and services by airport tenants, budget expenditures to public sector agencies located on airports, the cost of capital expenditures, and visitor spending in Tennessee's hospitality-related sectors; the term "economic impact" is also used to describe business revenues

Statewide Aviation Benefits

The statewide economic impact of Tennessee's airports consists of three major categories: On-Airport Activity, Visitor Spending, and Freight/Cargo. Together, they account for **\$40 billion** in economic impact for Tennessee.

 **On-Airport Activity**
TOTAL OUTPUT \$12 billion

Impacts related to the activity of airport administration, business tenants, and capital improvements on airports

 **Visitor Spending**
TOTAL OUTPUT \$9 billion

Impacts related to out-of-state visitor spending at both commercial service and general aviation airports

 **Freight/Cargo**
TOTAL OUTPUT \$19 billion

Impacts related to air cargo operations