



Smyrna Airport

Aviation Moves Tennessee

Tennessee's aviation system is made up of 78 public-use airports, which serve aviation needs from commercial passenger jet operations to single-engine recreational flights. To understand how Tennessee's airports support the state's economy, the Tennessee Department of Transportation (TDOT) Aeronautics Division undertook the Aviation Economic Impact Study. This study determined that Tennessee's aviation system generated **220,936 jobs** and contributed **\$40 billion** in 2019 to the state's economy, accounting for **11%** of Tennessee's 2019 gross domestic product (GDP).

About Smyrna Airport

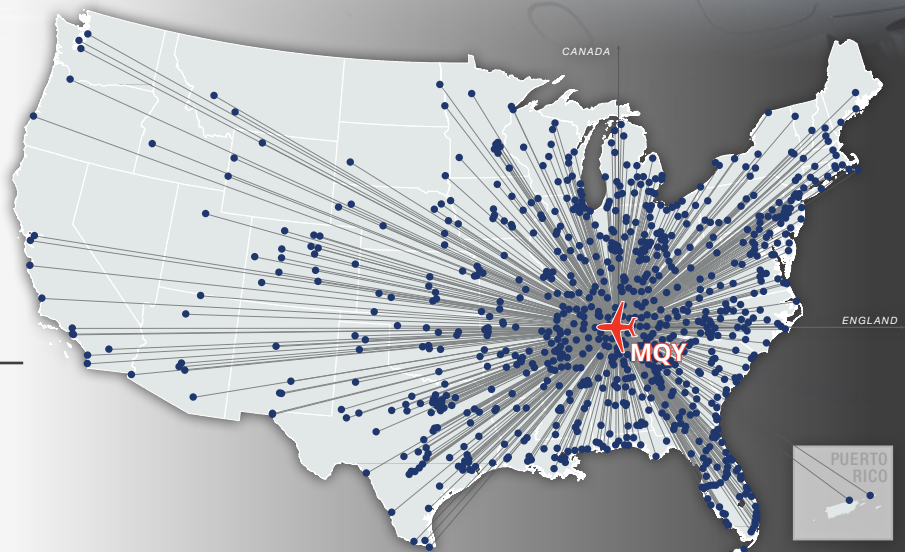
Smyrna Airport (MQY) is the third largest airport in Tennessee in terms of acreage and one of the busiest general aviation airports in the state, serving the growing aviation needs of the Nashville area. The airport serves over 100,000 annual operations with its two runways, the longest measuring 8,034 feet. Smyrna Airport has the greatest number of individual tenants of any general aviation airport in the state, serving visitors with its over 60 onsite tenants and their 751 employees. Onsite tenants range from AMI Aviation Services for maintenance to Smyrna Golf Course for recreation. The airport also has the continued honor of hosting the Great Tennessee Airshow, which brings in tens of thousands of visitors eager to see the featured U.S.A.F Thunderbirds.

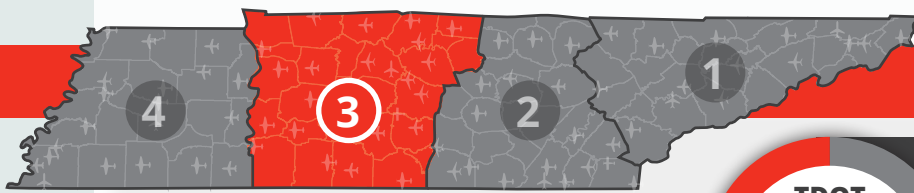
Smyrna Airport has the greatest number of individual destinations flown of any general aviation airports in the state, including to airports in England and Canada. In order to understand the geographic reach of Smyrna Airport, the map below shows a selection of flights that operated both into and out of the airport.

Airport Economic Impacts




Smyrna Airport Route Map





Region 3 Profile

Region 3 is located in west central Tennessee and is home to one of the nation's most rapidly developing metropolitan areas, Nashville. Nashville International Airport (BNA), the largest medium-hub airport in the country, experienced **over 100 percent growth** in enplanements from 2010 to 2019. To support this rapid development, general aviation airports in the area have also grown. John C Tune Airport (JWN) serves as a **general aviation reliever airport** to Nashville International Airport (BNA). Smyrna Airport (MQY) is supported by **64 onsite businesses** employing **751 people**—the most of any general aviation airport in the state. Murfreesboro Municipal Airport (MBT) supports the growing general aviation needs of the area, including hosting the Middle Tennessee State University (MTSU) flight training program and its almost **daily flight training operations**. Region 3 has the most airports of any Region in the state, with Nashville International Airport (BNA) and **23 general aviation airports**. In 2019, Region 3's airports welcomed nearly **4.3 million visitors**, generated **100,549 jobs**, and contributed **\$18 billion** to the state's economy.



ON-AIRPORT		\$4.7 BILLION
VISITOR SPENDING		\$5.8 BILLION
FREIGHT/ CARGO		\$7.8 BILLION



TOTAL ECONOMIC
IMPACT

\$40 BILLION

AVIATION CONTRIBUTES

11% OF TENNESSEE'S
GROSS DOMESTIC
PRODUCT (GDP)

What is Economic Impact?

The economic impacts of each airport, TDOT Region, and the state are defined by the total jobs, payroll, value added, and business revenue generated by aviation in the state.

JOBS **220,936 employed**

Number of employed people, including full-time and part-time

PAYROLL **\$13 billion**

Total employment compensation, including wages and other benefits (e.g., healthcare insurance payments, retirement contributions, etc.); also known as "labor income"

VALUE ADDED **\$21 billion**

The economic productivity of each aviation-related business establishment, calculated as business revenue earned minus the cost of purchasing goods and services from other businesses; also reflects a company's or industry's contribution to Tennessee's GDP

BUSINESS REVENUE **\$40 billion**

The incorporation of expenditures needed to administer airports, sales of goods and services by airport tenants, budget expenditures to public sector agencies located on airports, the cost of capital expenditures, and visitor spending in Tennessee's hospitality-related sectors; the term "economic impact" is also used to describe business revenues

Statewide Aviation Benefits

The statewide economic impact of Tennessee's airports consists of three major categories: On-Airport Activity, Visitor Spending, and Freight/Cargo. Together, they account for **\$40 billion** in economic impact for Tennessee.

On-Airport Activity

TOTAL OUTPUT \$12 billion

Impacts related to the activity of airport administration, business tenants, and capital improvements on airports

Visitor Spending

TOTAL OUTPUT \$9 billion

Impacts related to out-of-state visitor spending at both commercial service and general aviation airports

Freight/Cargo

TOTAL OUTPUT \$19 billion

Impacts related to air cargo operations